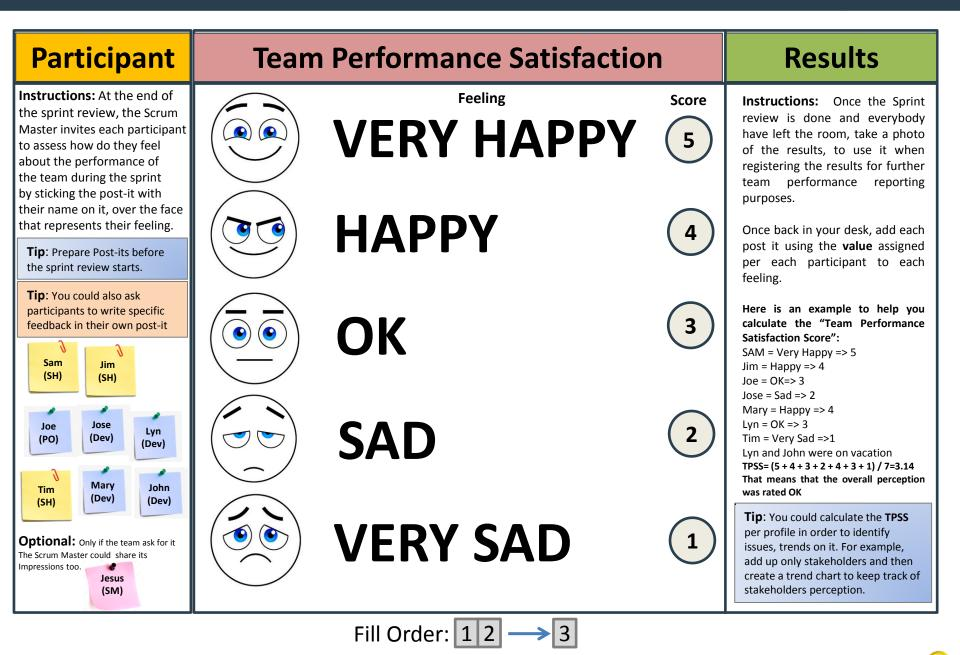
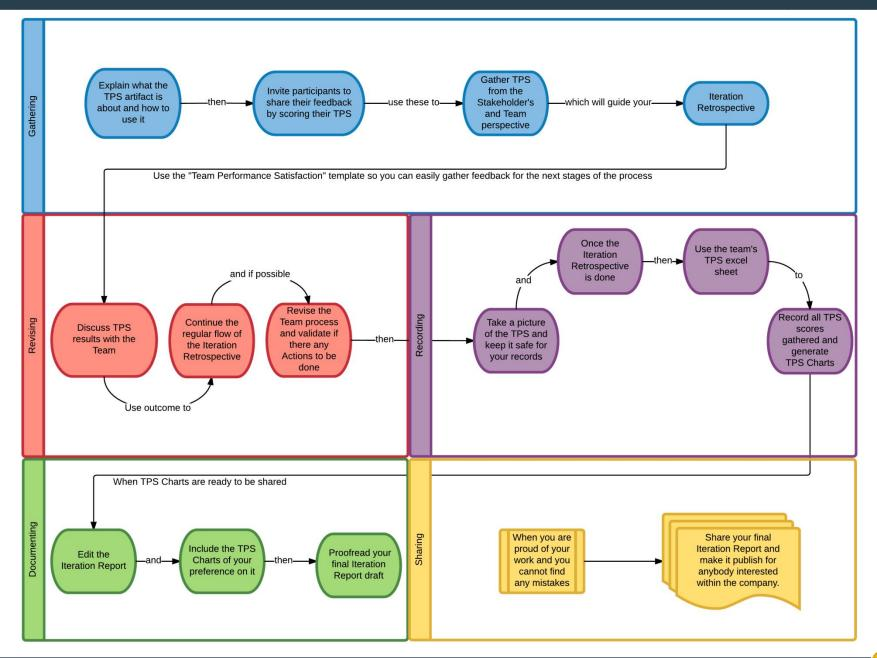
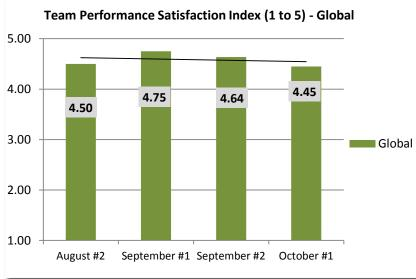
Team's Performance Satisfaction Template - Overview



Team's Performance Satisfaction Scoring – Process Made Easier



	August #2			September #1			September #2			October #1		
	Score	Participants	TPS Index (1 to 5)	Score	Participants	TPS Index (1 to 5)	Score	Participants	TPS Index (1 to 5)	Score	Participants	TPS Index (1 to 5)
Stakeholders	10	2	5	10	2	5	35	7	5	28.5	6	4.75
Team (PO + SM + Dev)	17	4	4.25	18.5	4	4.63	16	4	4	16	4	4
Global	27	6	4.50	28.5	6	4.75	51	11	4.64	44.5	10	4.45



Team Performance Satisfaction Index (1 to 5) - Per Profile

